


SKF Miniature Profile Rail Guides



The SKF Group

The SKF Group is an international industrial corporation of AB SKF Sweden, founded in 1907, operating in 130 countries. The company has some 45000 employees and more than 80 manufacturing facilities throughout the world. Its international network is supported up by nearly 20000 distributors and retailers. SKF is the world leader in the rolling bearing business.

Bearings, seals and special steels are SKF's main product areas. In addition, they also manufacture and sell, other industrial precision components and products.

SKF Linear Motion

One of these industrial precision products assortment is manufactured and sold by the SKF Linear Motion Division.

This unit has some 700 employees, 6 manufacturing facilities, 3 product lines. One of the division's strengths is its ability to serve the market through its organization based on 11 specialized Sales Companies located in Europe and North America; however product availability and product application support is provided word-wide by the SKF international network.

The Linear Motion product range covers:

- High Efficiency Screws
- · Linear Guiding Systems
- Electromechanical Actuators

CD-ROM "Designer"

All linear Motion products are available in this CD, in DWG and DXF

Thanks to "Designer", you can easily copy the drawing of the product you need into your own design drawing. If you are interested, please do not hesitate to contact your local SKF sales organization. It is free of charge.



Catalogue n° 4753 E / V 3000 · 2000-03

Printed in Germany by Weppert GmbH & Co. KG

© Copyright SKF 1998

The contents of this catalogue are the copyright of the publishers and may not be reproduced (even extracts) unless permission is granted. Every care has been taken to ensure the accuracy of the information contained in this catalogue but no liability can be accepted for any errors or omissions.

Earlier catalogues the data in which deviate from those given here, are rendered invalid.

The right is reserved to make changes necessitated by technological developments.

	Linear Motion
Introduction	
Features / Technical features	2
reatures / Technical leatures	
Rail length	
Sizes of carriages	
Accuracy	3
Preloading and stiffness	3
Load rating	
Drawings	
Tables	4
Lubrication and Seals	
Life calculation	
Installation method	
Mounting procedure	
Tightning torque	

Order designation

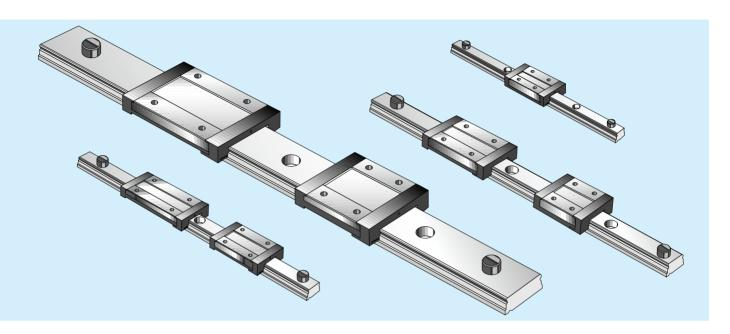
ſ

he miniature profile rail guides complements the SKF Linear Motion Division product range.

These newly developed linear guides are designed above all for applications in precision mechanics, medical engineering, microassembly and the optics industry. Especially when the mounting space is limited, SKF miniature

profile rail guides are an excellent choice, as they have a high load carrying capacity combined with a compact design. SKF Linear Motion offers these profile rail

SKF Linear Motion offers these profile rail guides in four sizes (7, 9, 12 and 15 mm) and various slide options to cover most application requirements.



Features

Compact Design:

SKF miniature Profile Rail Guides have a simple structure contributing to the compactness and economical price. This small and lightweight product is very suitable for high speed Linear Motion up to 3 m/second.

Long Life:

Gothic arch grooves, at the raceway contacts, enable the slide to sustain loads and moments from any direction.

The raceway shape offers a large load capacity and a long life time due to the contact between the raceways and the balls.

Corrosion Resistant:

All parts of the system are made of stainless steel or plastic and provide superior corrosion resistance.

Easy to Maintain:

Oil holes in the end caps of the carriage make it easy to relubricate the system.

Technical features

All types are offered in stainless steel (X46Cr13, 1.3541).

The normal operating temperature for SKF Miniature Profile Rail Guide is from -20°C to +80°C.

Under normal operation conditions the permissible speed is 3 m/s and the accelerations up to 80 m/s2.

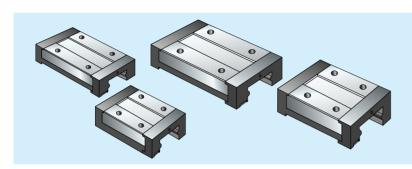
An oil hole for regreasing the system is in the endcaps.

Maximum length in one piece (mm)
300
500
700
900

Rail length

The maximum rail length in one piece for the different sizes is shown in the table beside.

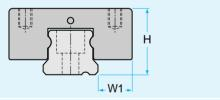
Special Rail: SKF is able to deliver special rails like threaded mounting holes or additional pin holes on request. Drawing required.



Sizes of the carriages

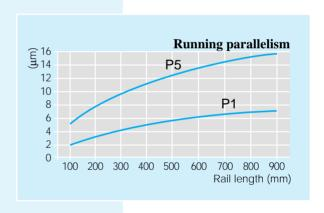
The carriages are offered in different designs. The long carriage is used for higher load carrying capacity. The wide carriage is used for higher moment stiffness and is usable as a one rail system. Also the wide carriage is available in a long version.

Class of accuracy P5 (mm) P1 (mm) Tolerance of height "H" ± 0.020 ± 0.010 Difference in height "H" 0.015 0.007 between paired guides Tolerance of width "W1" ± 0.025 ± 0.015 Difference in width "W1" 0.020 0.010 between paired guides



Accuracy

Miniature Profile Rail Guides are available in two accuracy classes.



Designation	Zero Clearance T0 (μm)	Light Preload T1 (μm)
LLM . C 7 TA LLM . C 7 LA	± 2	(0) - (-3)
LLM . C 9 TA LLM . C 9 LA	± 2	(0) - (-4)
LLM . C 12 TA LLM . C 12 LA	± 2	(0) - (-6)
LLM . C 15 TA LLM . C 15 LA	± 4	(0) - (-10)

Preloading and stiffness

For trouble free operation under different and widely varying operational conditions, it is necessary to determine the appropriate preload. We recommend systems free of clearance (T0) for applications with constant load and low friction. For applications with impact loads, vibrations, different load directions or moments we recommend light preload (T1).



Load Rating

Load rating and load direction

All SKF miniature profile rail guides have the same load ratings in vertical and lateral load direction due to the design of the system.

Basic dynamic load rating C

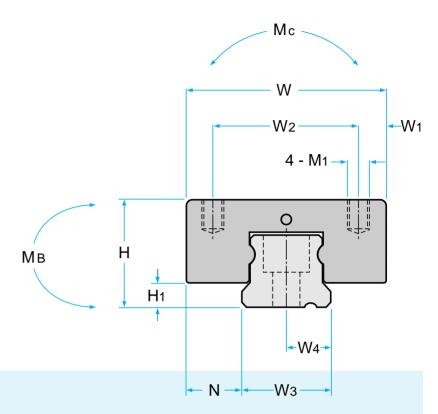
The basic dynamic load rating C is the constant load which a system can theoretically accept for a nominal life of 100,000 m of travel with 90% reliability.

Basic static load rating Co

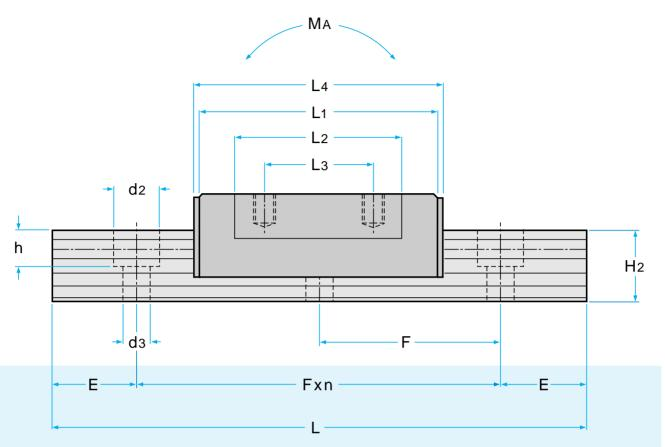
The static load rating Co is the load which corresponds to a calculated Hertzian Pressure between raceway and balls of 4,200 MPa. The resulting total permanent deformation of rolling elements and raceway represents approximately 0.0001 of the rolling element diameter.

Allowable static moment "MA, MB, MC"

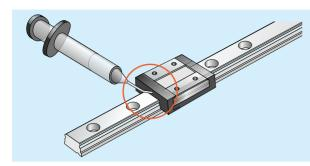
The allowable static moment is the moment load that creates the same permanent deformation as the basic static load rating "Co".



	Carriage Dimensions										
Designation	H (mm)	W (mm)	W1 (mm)	W2 (mm)	L1 (mm)	L2 (mm)	L3 (mm)	L4 (mm)	M1 (mm)	H1 (mm)	Weight (kg)
LLMHS 7 TA	8	17	2.5	12	22	16	8	23.5	M 2 x 2.5	1.5	0.01
LLMHS 9 TA LLMHS 9 LA	10	20	2.5	15	30 38.5	21.5 30	10 15	32 40.5	M 3 x 3	2	0.02 0.03
LLMWS 9 TA LLMWS 9 LA	12	30	4.5 3.5	21 23	36.5 48.5	28 40	12 24	38.5 50.5	M 3 x 3	2	0.04 0.06
LLMHS 12 TA LLMHS 12 LA	13	27	3.5	20	33 45	23 35	15 20	36 48	M 3 x 3.5	3	0.03 0.06
LLMWS 12 TA LLMWS 12 LA	14	40	6	28	42.5 56	32.5 46	15 28	45.5 59	M 3 x 3.5	3	0.08 0.11
LLMHS 15 TA LLMHS 15 LA	16	32	3.5	25	41.5 57.5	29.5 45.4	20 25	44.5 60.5	M 3 x 4	4	0.06 0.10
LLMWS 15 TA LLMWS 15 LA	16	60	3.5	45	54 71.5	42 59.5	20 35	57 74.5	M 4 x 4.5	4,5	0.15 0.22



	Rail Dimensions							Basic Load Rating		Static Moments		
Designation	H2 (mm)	W3 (mm)	W4 (mm)	$\mathbf{d3} \times \mathbf{d2} \times \mathbf{h}$ (mm)	F (mm)	Weight (kg)	C (N)	Co (N)	MA (Nm)	MB (Nm)	MC (Nm)	
LLMHS 7 TA	4.8	7	3.5	2.5 x 4.5 x 2.5	15	0.19	860	1.670	4.9	4.9	5.2	
LLMHS 9 TA LLMHS 9 LA	6.5	9	4.5	3.5 x 6 x 3.5	20	0.31	1.850 2 295	3 130 4 270	11.2 20.1	11.2 20.1	13.2 17.9	
LLMWS 9 TA LLMWS 9 LA	7.5	18	9	3.5 x 6.0 x 4.5	30	0.96	1 785 2 640	3 330 4 900	14.2 30.2	14.2 30.2	30.4 45.1	
LLMHS 12 TA LLMHS 12 LA	8.8	12	6	3.5 x 6 x 4.5	25	0.62	2 550 3 470	4 000 6 225	15 34.5	15 34.5	21.7 33.8	
LLMWS 12 TA LLMWS 12 LA	8.8	24	12	4.5 x 8 x 4.5	40	1.40	3 300 4 150	5 780 8 000	30 55.8	30 55.8	69 95.6	
LLMHS 15 TA LLMHS 15 LA	10.8	15	7.5	3.5 x 6 x 4.5	40	1.02	2 880 4 670	5 390 8 720	21.6 57.8	25.5 68.6	40.2 67.6	
LLMWS 15 TA LLMWS 15 LA	10.8	42	9.5	4.5 x 8 x 4.5	40	2.95	3 890 5 830	7 060 10 600	40.2 94.1	48.0 108	148 225	



Lubrication and Seals

SKF miniature profile rails are pregreased with lithium soap grease and can be used as delivered. Every carriage has a grease hole at the end caps where it is possible to regrease the systems with a grease syringe.

The relubrication time depends on the travelling distance and should be defined case by case in accordance with the machine and the environmental conditions.

Order designation for grease syringe:

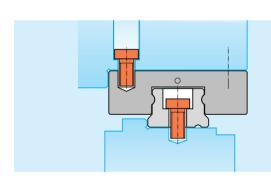
Size 7, 9, 12: VM LLM 12 Size 15: VM LLM 15

Life calculation

The life of a profile rail guide is defined as the distance travelled before the appearance of the first signs of material fatigue on the raceway or rolling elements. Our lifetime calculation is based on 100000 meters of travel. Many companies use only 50000 meters. In this case, please multiply the SKF dynamic load rating C by 1.26. For more details please refer to our Technical Handbook (Catalogue 4185 E).

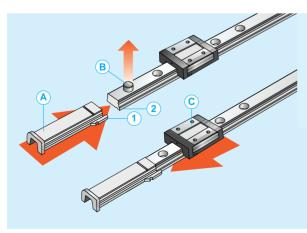
$L_{10} = \left(\frac{C}{P}\right)^3$

L₁₀ = basic rating life, 10⁵ m
 C = dynamic load rating, N
 P = equivalent dynamic bearing load, N



Installation Method

The picture besides shows a typical mounting arrangement of miniature profile rail guides. The reference surfaces of rail and carriage has to be on the same side of the system. The corner shape of the mounting surface of the machine should have a relieved fillet.



Mounting Procedure

Remove the carriage from the rail:

- 1. Remove the endstop (B) from the rail. Move the plastic rail (A) to the end of the rail. Make sure, that the two rail alignment points (1) fit the rail (2).
- 2. Slide the carriage (C) slowly to the end of the rail. Be sure that the plastic rail (A) is as close as possible to the rail.
- 3. Hold the plastic rail (A) and move the carriage (C) very slowly on the plastic rail.

Move the carriage on the rail:

Follow the instruction above in reverse sequence.

If you mount or remount the Miniature Profile Rail Guide, it's always very important to use the delivered mounting rail! If you have lost this rail, please order it with the following designaton: XK-LLM (+ size).

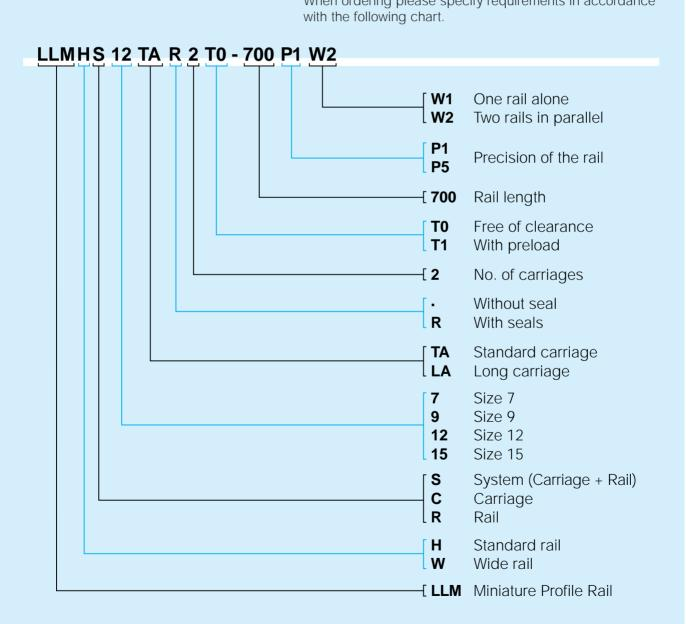
Tightning torque

Bolt size	Maximum tightning torque (Ncm)						
M 2	32						
M 3	110						
M 4	260						
M 5	510						

General values of maximum tightning torque of mounting bolts are shown besides.

Order designation

SKF Miniature Profile Rail Guides are manufactured in a variety of types and sizes to suit particular applications. When ordering please specify requirements in accordance with the following chart.

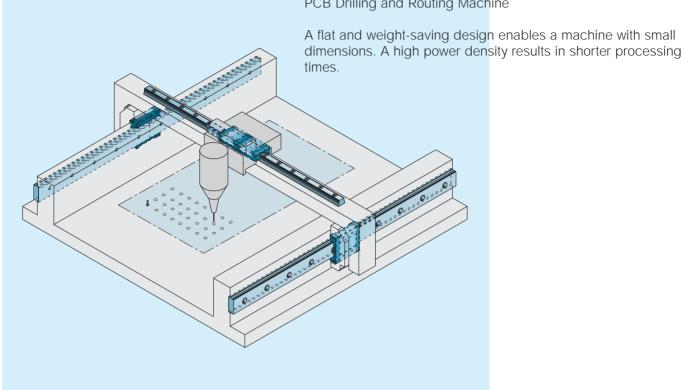




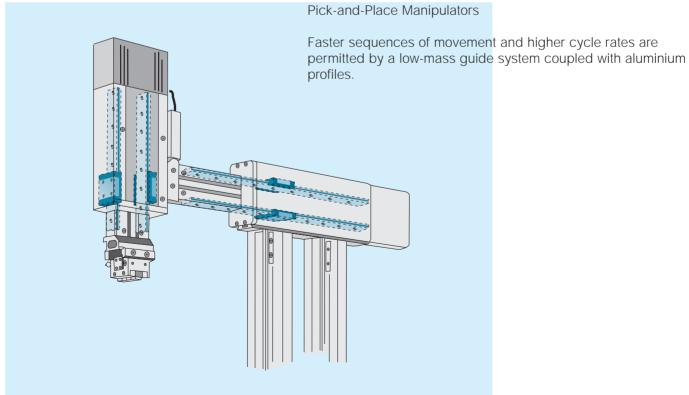
Applications

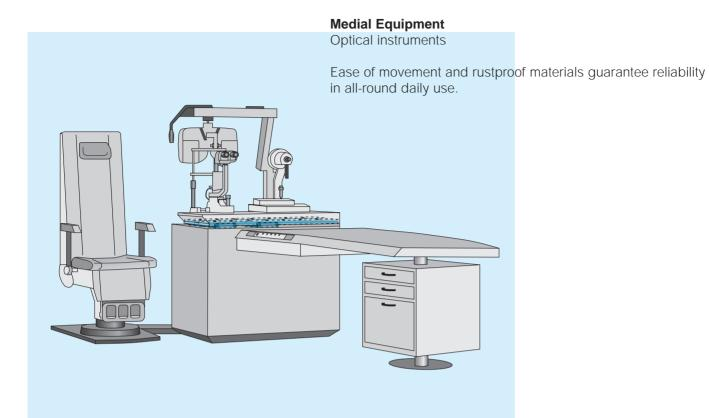
Electronics

PCB Drilling and Routing Machine



Automation





Precision Mechanics

Measuring Systems





SKF Sales Companies



Australia

SKF AUSTRALIA PTY. LTD. P.O. Box 301 Oakland, Victoria 3166

Phone: +61 (3) 5 67 28 00 Fax: +61 (3) 5 67 28 88

Austria

SKF ÖSTERREICH AG IKANO Bürogebäude Postfach 87 A-2355 Wiener Neudorf

Phone: +43 (2236) 67 09 - 0 Fax: +43 (2236) 67 09 - 220

Benelux

SKF MULTITEC BENELUX B.V. Kelvinbaan 16

NL-3439 MT Nieuwegein Phone: +31 306 029 029 Fax: +31 306 029 028 Phone: (B) +32 2 5024270

Fax: (B) +32 2 5024270

Canada

SKF CANADA LIMITED 40 Executive Court Scarborough, Ontario MIS 4 N 4

Phone: +1 (416) 2 99 12 20 Fax: +1 (416) 2 92 03 99

Czech Republic

SKF LOŽIŠKA A.S. P.O.Box 19 U Měštánského pivovaru 7 17004 Praha 7

Phone: +420 (0) 2 66 19 71 11 Fax: +420 (0) 2 66 71 04 15

Danmark

SKF MULTITEC
Bramdrupskovvej 17
DK-6000 Kolding

Phone: +45 - 75 52 95 77 Phone: +46 - 42 25 35 00 Fax: +45 - 75 52 95 66

Finland

SKF MULTITEC PI 60

FIN-02201 Espoo Phone: +3 58 94 52 97 54 Fax: +3 58 94 27 76 5

France

SKF EQUIPEMENTS
30/32 Ave. Des Trois Peuples
B. P. 83

F-78185 SAINT QUENTIN Yvelines Cedex

Phone: +33 (1) 30 64 28 28 Fax: +33 (1) 30 64 41 31

Germany

SKF LINEARSYSTEME GMBH Verkauf Deutschland Hans-Böckler-Strasse 6 D-97424 Schweinfurt Phone: +49 (9721) 6 57-0

Fax: +49 (9721) 6 57-111

Hongkong

SKF CHINA LIMITED Unit A 35/F. Manulife Tower 169 Electric Road · North Point Hong Kong

Phone: +852 - 25 10 81 11 Fax: +852 - 25 10 73 68

Hungary

SKF SVÉD GOLYÓSCSAPÁGY RESZVENYTARSASAG Csata u. 25 HU-2040 Budaörs

Phone: +36 (23) 41 59 96 Fax: +36 (23) 41 59 28

Italy

SKF MULTITEC S.p. A. Corso Vittorio Emanuele II, 94 I-10121 TORINO

Phone: +39 (011) 57 17 61 Fax: +39 (011) 5 71 76 33

Norway

SKF MULTITEC A/S Jerikoveien 14 1067 Oslo Postal address: Postboks 7 Lindeberg Gård N-1007 Oslo 10

Phone: +47 (2) 2 30 71 70 Fax: +47 (2) 2 30 28 14

Poland

SKF CENTRALA HANLOWO-TECHNICZNA SP. ZO.O. ul. Pulawska 303 02-785 WARSZAWA Phone: +48 22 549 4700

Fax: +48 22 549 4701

Portugal

SKF PORTUGAL · Rolamentos Lda. Casal de Alfragide, Lote 1, Amadora Postal address: Apartado 60141 P-2700 Amadora

Phone: +35 (1) 4 17 36 36 Fax: +35 (1) 4 17 36 49 (general) Fax: +35 (1) 4 17 36 50 (sales)

Scandinavia

SKF MULTITEC AB
Ekslingan 3 · Helsingborg
Postal address: Box 222 48
S-25024 Helsingborg
Phone: +46 (42) 25 35 00
Fax: +46 (42) 25 35 45 / 46

Singapore

SKF SOUTH EAST ASIA & PACIFIC PTE. LTD.
153 Gul Circle Jurong
Singapore 629610
Postal address:
Jurong Point P.O.Box 445
Singapore 916415
Phone: +65 - 8 61 69 22
Fax: +65 - 8 61 10 11

Spain

Fax:

SKF PRODUCTOS INDUSTRIA-LES S.A.

Apartado 769 E-08080 Barcelona

Phone: +34 93 377 99 77

+34 93 377 99 07 +34 93 474 20 39/31 56

Switzerland

SKF (SCHWEIZ) Eschenstrasse 5 CH-8603 Schwerzenbach Phone: +41 (1) 8 25 81 81 Fax: +41 (1) 8 25 82 82

United Kingdom

SKF ENGINEERING PRODUCTS LTD Sundon Park Road Luton

Bedfordshire LU3 3BL


Phone: +44 (1582) 49 00 49 Fax: +44 (1582) 49 65 74

United States

SKF MOTION TECHNOLOGIES 1530 Valley Center Parkway USA-Bethlehem, PA 18017 Phone: +1 (610) 8 61 - 48 00 Fax: +1 (610) 8 61 - 48 11









SKF Ball & Roller Screws



SKF Actuators

SKF Linear Motion offers a wide range of precision engineered linear motion components, units and systems. In addition to comprehensive product literature and software, SKF offers assistance from experienced linear motion engineers.

Linear Motion has **3 product lines** and a sales organisation based on **11 specialized sales companies** located in Europe and in the USA.

However the product availability as well as the product application is **world-wide granted by the SKF Bearing international network**. To get any other SKF address all over the world, please contact one of the companies below.

Austria

Linear Motion

SKF Österreich AG Phone: +43 22 36 6709-0 Fax: +43 22 36 6709-220

Benelux

SKF Multitec Benelux B.V.

Phone: +31 30 6029029 Fax: +31 30 6029028

Sales Office Belgium/Luxembourg:

Phone: +32 2 5024270 Fax: +32 2 5027336

France

SKF Equipments

Phone: +33 1 30 64 28 28 Fax: +33 1 30 64 41 31

Germany

SKF Linearsysteme GmbH

Phone: +49 9721 657-0 Fax: +49 9721 657-111

Ital

SKF Multitec S.p. A.

Phone: +39 11 57 17 61 Fax: +39 11 5 71 76 33

Norway

SKF Multitec A/S

Phone: +47 22 30 71 70 Fax: +47 22 30 28 14

Spain

SKF Productos Industriales, S.A

Phone: +34 93 377 99 77 +34 93 377 99 07 Fax: +34 93 474 20 39/31 56

Sweden/Denmark/Finland

SKF Multitec

Phone: +46 42 25 35 00
Fax: +46 42 25 35 45/46
Sales Office Denmark
Phone: +45 75 51 95 77
Fax: +45 75 51 95 66
Sales Office Finland
Phone: +358 94 52 97 52
Fax: +358 942 77 65

United Kingdom

SKF Engineering Products Ltd.

Phone: +44 1582 490049 Fax: +44 1582 496574

USA

SKF Motion Technologies Phone: +1 610 861-4800

Phone: +1 610 861-4800 Fax: +1 610 861-4811

http://www.linearmotion.skf.com



